

## RCT NL-N01K

NoteGuard T-Bar Security Cable with 4 Dial Combinations Lock.

- Designed to secure most:

NOTEBOOKS



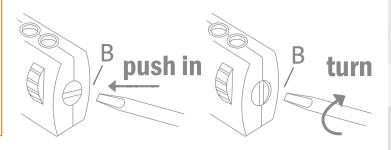









- Easy to install
- Ideal theft deterrent
- The pre-set combination is 0-0-0-0.
- In order to set your own combination. hold the lock and using a small flat-head screwdriver or similar object, push in (B) and rotate the reset screw 90 degrees clockwise so that the screw's groove appears horizontal, then reset your own new combination.
- Then rotate the reset screw 90 degrees counter clockwise back to its original vertical position to save the new combination.
- Record the combination in either the space provided at the end of this guide or another secure, easy-to-find place.



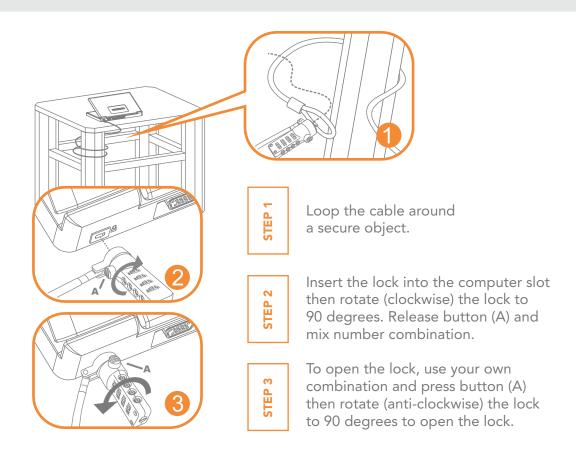




## **TESTING THE COMBINATION**

## BEFORE ATTACHING THE LOCK TO YOUR NOTEBOOK COMPUTER.

- Turn the dials to disguise the combination.
- Return to the combination you set.
- Check that locking button depresses completely.



**PRODUCT BARCODE:** 6009881185213



