



TIRED OF STICKY STUFF IN AND AROUND YOUR HOME OFFICE SCHOOL CAR WINDOWS WALLS CARPETS GLASS JARS FABRICS PIPES TILES WINDOWS **CLOTHES CHAIRS** TABLES.....?









READY, SET Bostik

#GluGO

REMOVES:

- · Sticky tape residue
- · Chewing gum
- · Labels
- Tapes
- · Candle wax
- · Prestik
- Most adhesive residues

SUITABLE FOR:

Vertical surfaces, glass, painted walls, metal, tiles, plastics, some fabrics, laminated woods etc.





Trade Presenter

Technical Data Sheet

available

UNITS PER BOX PRODUCTBARGOOM **DUTTER CASE MARCODE** 6001364000747 16000364000744 5-0409 Booth Glu GO

Ask a Sticky Question... 0800 222 400 - dly.bostik.com/en-ZA - 1 Bostik South Africa



Applications

EXCELLENT

Tapes
Double Sided Tapes
Labels
Prestik
Chewing Gum
Bitumen (mastics)

2 GREAT Clear Adhesive Candle Wax Contact Adhesive

GOOD

Ink Nail Polish Correction Fluid

LIMITATIONS: Super Glues, Epoxies, Silicones, Hot Melt & PVA Glues



Substrates

Vertical surfaces Painted walls Glass Most fabric* Carpets Tiles Plastic Metal Vehicles (licence disc) Laminated wood & furniture Painted wood & furniture

Facts & Benefits



STRONG

- « Penetrates through adhesive residue »
 - « Softens residue for easy removal »
- « Effective on solvent based & Urethane adhesives »



EFFICIENCY

- « Suitable for vertical surfaces »
 - « Holds to surfaces »
 - « Non-drip formula »



ADDED VALUE

- « Handy 90ml tube »
 - « FREE Spatula »
- « 12 month shelf life »



How to use

- 1. Apply a thick layer of Bostik Glu GO to desired area using the spatula.
- 2. Leave for 10 30 minutes depending on thickness, type, size and age of adhesive.
- 3. Remove the softened adhesive with a cloth, spatula or plastic scraper.
- 4. A second or third application may be required, depending on the thickness and age of the residue.
- 5. Once the adhesive has been removed, wash the surface with soap and water.
- **Tip:** Remove most of the adhesive prior to the Glu GO application as it will shorten the reaction time (eg. double sided foam tape).







Remove labels













Remove labels











Remove double sided foam tape














Remove aged double sided tape
















Remove foam double sided tape













Removes Prestik & chewing gum

























Product information



Bostik Glu GO 90ml adhesive remover will be available from mid July 2021

Product Description	Size	Product Code	Units Per Box	Product Barcode	Outer Case Barcode
Bostik Glu GO	90ml	1-0409	12	6001364000747	16001364000744



